

GOVT. DEGREE COLLEGE

(AFFILIATED TO KRISHNA UNIVERSITY)

AVANIGADDA, NAAC-B

ISO 50001: 2011, ISO 14001:2015, ISO 9001:2015

Student Satisfactory Survey

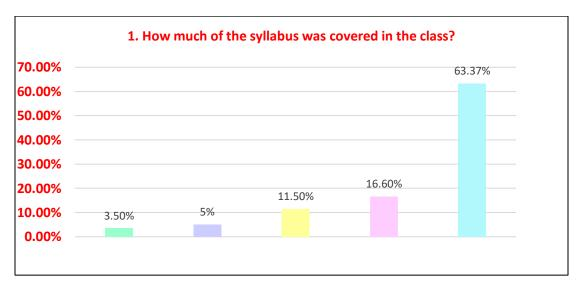
Academic Year 2020-2021

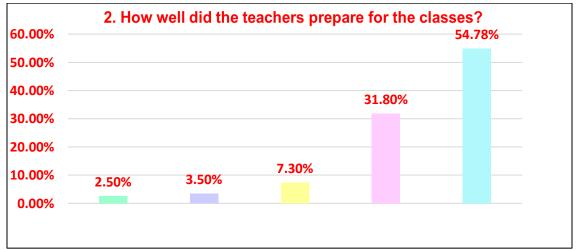
S.NO		2020-2021				
3.110	Question	0	1	2	3	4
1	How much of the syllabus was covered in the class?	6.00%	6.00%	11.00%	16.00%	61.40%
2	How well did the teachers prepare for the classes?		3.40%	6.00%	30.90%	53.80%
3	How well were the teachers able to communicate?		3.20%	4.00%	34.00%	55.40%
4	The teacher's approach to teaching can best be described as	5.90% 1.90% 1		16.70%	18.60%	56.90%
5	Fairness of the internal evaluation process by the teachers	5.30%	1.00%	8.20%	18.50%	66.90%
6	Was your performance in assignments discussed with you?	4.20%	1.70%	8.00%	13.90%	71.90%
7	The institute takes active interest in promoting internship, student exchange, field visit opportunities for students.	1.90%	3.20%	14.90%	11.00%	68.90%
8	The teaching and mentoring process in your institution facilitates you in cognitive, social and emotional growth.	4.30%	3.00%	6.20%	34.20%	51.90%
9	The institution provides multiple opportunities to learn and grow.	4.00%	2.30%	8.00%	31.50%	54.00%
10	Teachers inform you about your expected competencies, course outcomes and programme outcomes.	2.90%	3.10%	7.30%	16.60%	69.90%
11	Your mentor does a necessary task to you	5.80%	5.00%	5.00%	18.50%	65.50%
12	The teachers illustrate the concepts through examples	3.80%	3.10%	7.20%	20.20%	65.50%

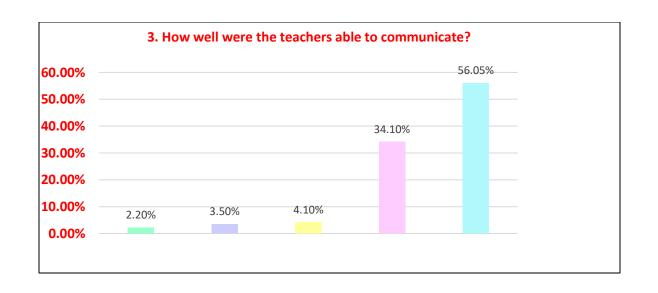
	and applications.					
13	The teachers identify your strengths and encourage you with providing right level of challenges.	6.80% 3.00%		5.00%	19.60%	65.40%
14	Teachers are able to identify your weakness and help you to overcome them.	4.70% 4.20%		4.30%	19.40%	67.10%
15	The institute makes effort to engage students in the monitoring, review and continuous quality improvement of the teaching learning process.	3% 1.40% 4.60%		4.60%	18.00%	72.80%
16	The institute/teachers use student centric methods, such as experiential learning, participative learning and problem solving methodologies for enhancing learning experiences.	3.30%	6.10%	8.10%	18.00%	64.00%
17	Teachers encourage you to participate in extracurricular activities.	4.90% 3.00%		11.50%	19.60%	61.40%
18	Efforts are made by the institute/teachers to inculcate soft skill, life skills and employability skills to make you ready for the world of work.	5.00%	5.20%	8.00%	22.10%	59.20%
19	What percentage of teachers use ICT tools such as LCD projector, multimedia,etc.,while teaching.	6.90%	2.30%	11.10%	41.10%	38.40%
20	The overall quality of teaching-learning process in your institute is very good	2.90%	2.00%	10.00%	23.90%	60.90%

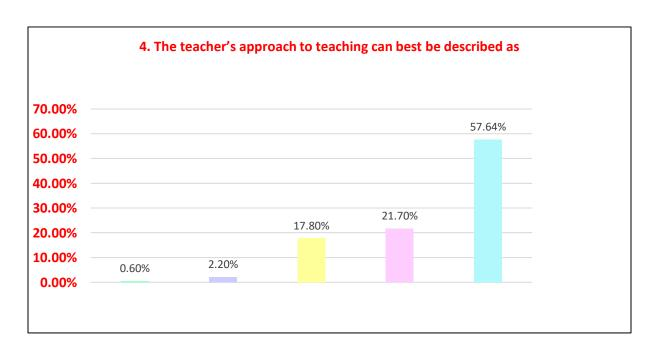
Graphical Representation

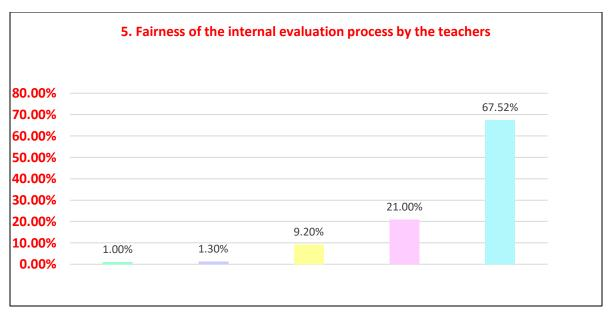
Color indications for options						
Least Rating 0	1	2	3	Top Rating 4		

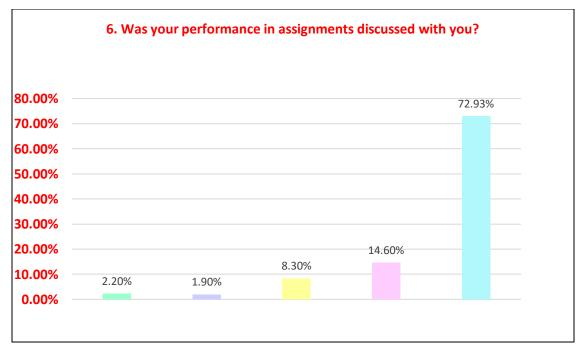


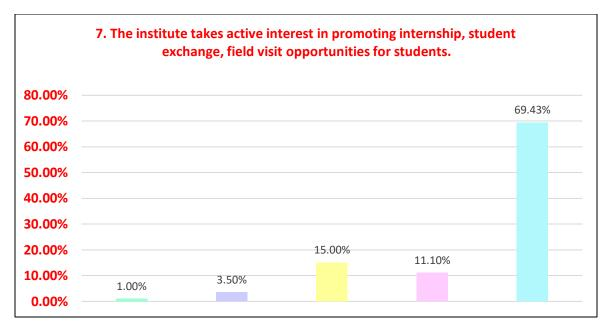


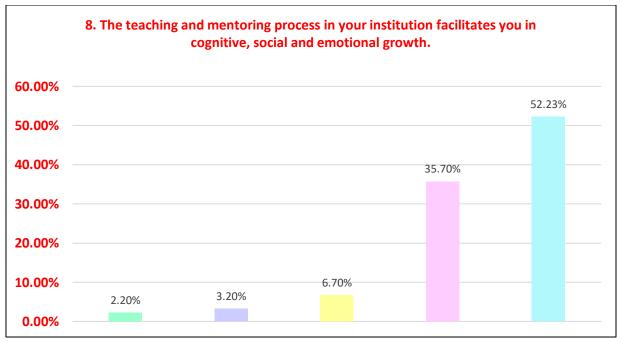


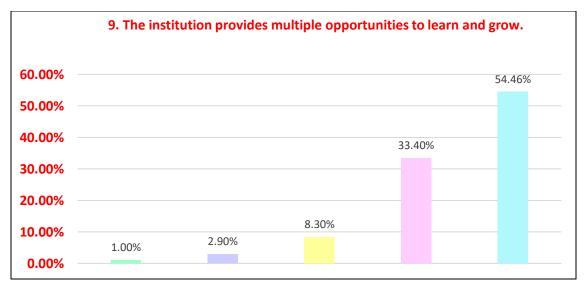


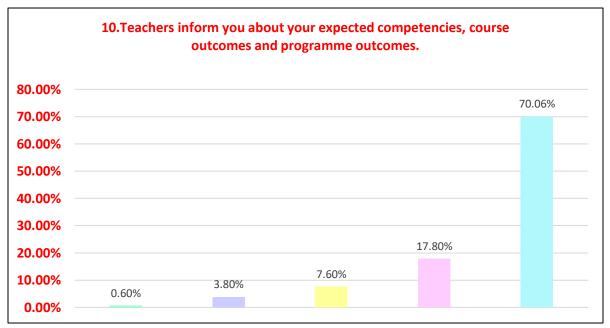


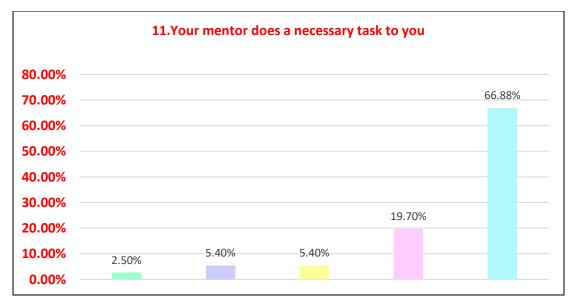


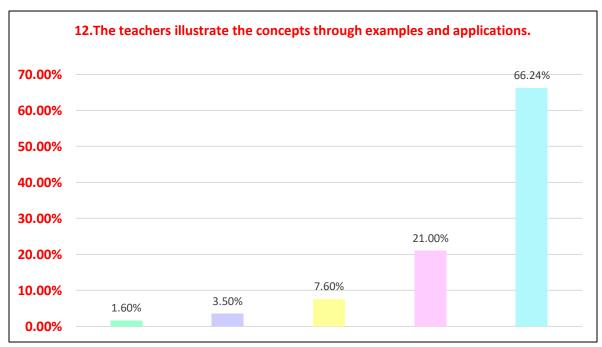


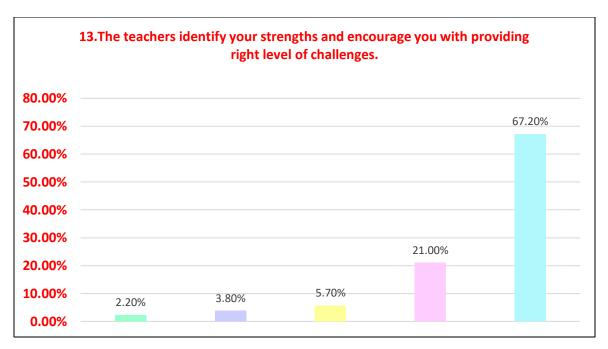


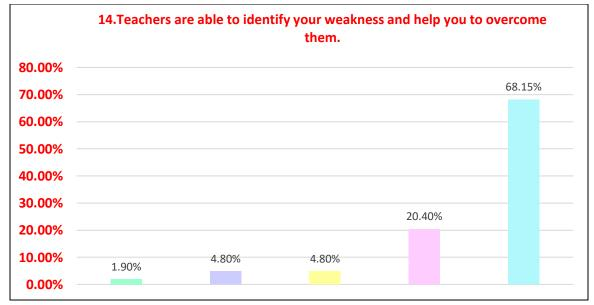


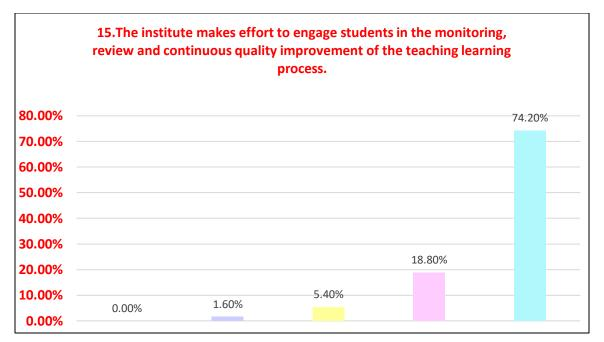


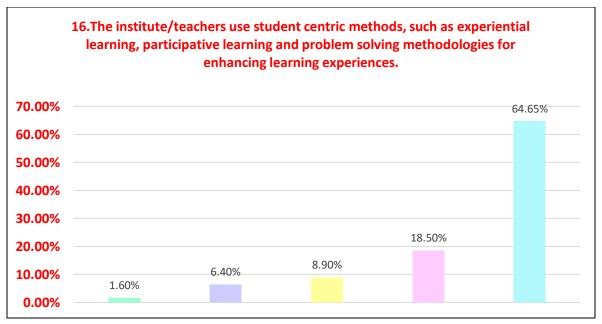


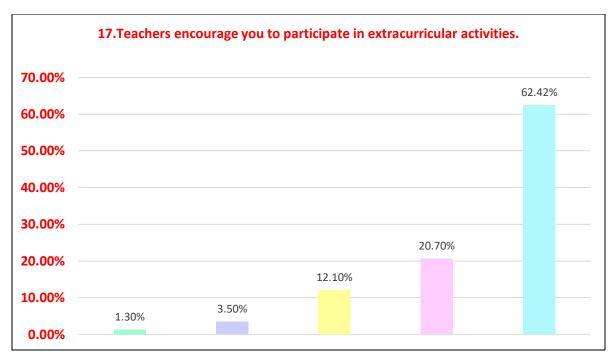


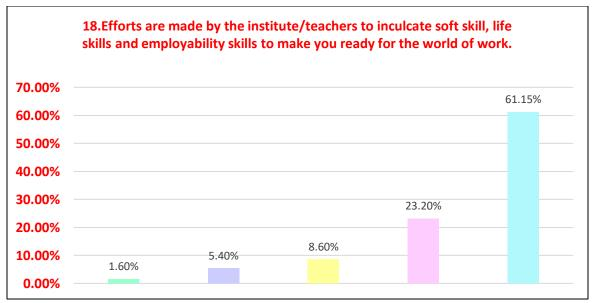


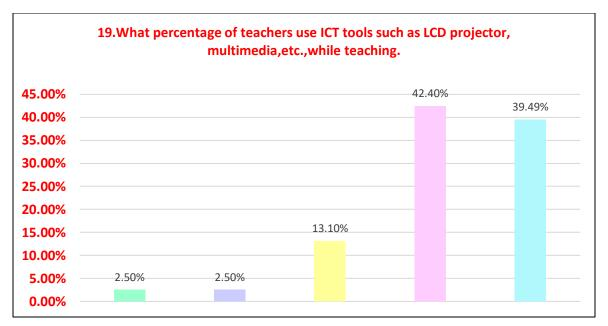


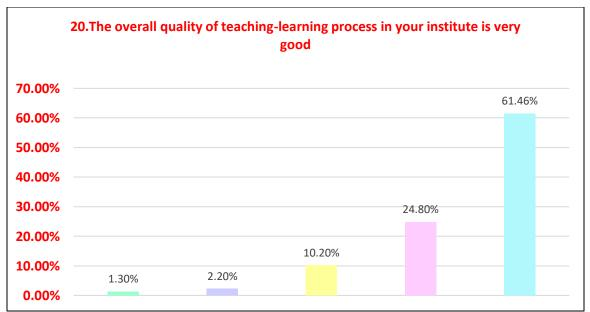












Analysis and Action Taken Report(ATR)

- 1) **Analysis**: About 61.4% students gave their response that 85% 100% syllabus is covered, but 6.00% students are dissatisfied with poor syllabus coverage.
 - **ATR**: Enquired the details of less percentage of syllabus coverage and gave counseling to concerned teacher.
- 2) **Analysis**: About 53.80% students gave them response that teaches thoroughly prepares for the classes but 6.00% students have not satisfied about the preparation of class
 - **ATR:** A general meeting was conducted to the teachers who are going to classes with in sufficient preparation and suggested them to prepare well
- 3) **Analysis**: About 55.40% students gave them response that the teacher is communicating thoroughly, but 3.50% students are said that won't teach at all.
 - **ATR**: Through a personal intention with students, identified the facility that are not communicating all the related matters to students, and suggested them to communicate the relevant matters to students in time.
- 4) **Analysis**: About 56.90% students gave them response that excellent teachers approach to teaching with best, but 5.90% students are said that poor approach.
 - **ATR**: Counseled the teachers to improve their teaching skills by attending FDPS especially on "teaching methodologies".
- 5) **Analysis**: About 66.90% students gave their response that always said in the internal evaluation process by the teachers, but, 5.30% students are dissatisfied with evaluation.
 - **ATR**: Directed to students to raise an issue in grievances cell and advice teachers to evaluate the answer scripts carefully.
- 6) **Analysis**: About 71.90% students gave their response that every time the performance in assignment discussed with students but, 4.20% students said that never discussed with them.
 - **ATR**: Advice teachers to discuss with the students about the mistakes committed by him/her in presenting assignment.
- 7) **Analysis**: About 68.90% students gave their response that regularly institute takes active interest in promoting internship students exchange etc, but, 1.90% students said that are dissatisfied about this.
 - **ATR**: Planned to arrange move number field trips if possible at least one field trip from each department advised facility to think about students exchange program.
- 8) **Analysis**: About 51.90% students gave them response about emotional growth in the institution but 4.30% students are dissatisfied about the facilities.
 - **ATR**: We will try to increase the % of students with effective mentioning system by following of the parents intentions, where ever necessary.
- 9) **Analysis**: About 54.00% students gave their response about multiple opportunities to grow, but 4.00% students are said that strongly disagree
 - **ATR**: Planning to introduce certificate/ add on progressive in the coming year.
- 10) **Analysis**: About 69.90% students gave their response
 - **ATR:** Try to displace the entire course out comes on the notice board, and also a special class will be taken newly admitted batch by academic in the coming year.

11) **Analysis**: About 65.5% students gave their response to every time necessary task but, 5.80% students are dissatisfied about mentor.

ATR: Given suggestions to the mentors to monitor the student regularly.

12) **Analysis**: About 65.5% students gave their response every time teachers illustrate the concepts through even & application, but 3.8% students were dissatisfied about this.

ATR: Suggested finally to explain with more illustrations when even available.

13) **Analysis**: About 65.4% students gave teachers identify the strengths and encourage, but 6.8% unable to say.

ATR: Suggested teachers to identify strengths of all students.

14) **Analysis**: About 67.1% students gave response every time teachers are identifying the weaknesses and help us to overcome, but 4.7% gave response never.

ATR: Suggested teachers to identify their weakness of all students and to encourage them to overcome.

15) **Analysis:** About 72.8% students gave response Strongly Agree in improvement of the teaching learning process, but 3.00% students gave strongly disagree.

ATR: Suggested facility to reviews on CIA.

16) **Analysis:** About 64.0% of students gave response to a great extent of student centric methods, but 3.3% students gave response not at all.

ATR: Suggested faculty to introduce innovative teaching methods for the benefit of the students

17) **Analysis:** About 61.42% students gave response Strongly Agree to participate in extracurricular activities, but 4.9% of students gave response strongly disagree.

ATR: Suggested faculty to motivate students participate in extracurricular activities and to explain them the importance of these type of achievement in their career.

18) **Analysis:** About 59.2% students gave response to a Great Extent to learn about soft skills, life skills and employability skills to make us ready for the world of work, but 5.0% students gave response not at all.

ATR: suggested English faculty to take more number of classes for developing soft &skills if possible in zero hours on in online classes

19) **Analysis:** About 38.49% students gave response above 90% of teachers using ICT tools such as LCD projector, Multimedia, etc. while teaching, but 6.9% gave 0-29%.

ATR: Suggested faculty to adopt latest ICT tools for teachers like Blog, Nearpod, Kahoot etc.,

20) **Analysis:** About 60.9% students gave response strongly Agree the quality of teaching-learning process in institute is very good, but 2.9% responses is Strongly Disagree.

ATR: Suggested the faculty to check whether the overall teachers learning process is good and to take initiation wherever necessary.